

Integrated Optics, UAB Company code: 302833442 VAT No: LT100007179012 https://integratedoptics.com info@integratedoptics.com



PART NUMBER 0520L-23A ITEM NAME 520 NM SLM LASER

PRODUCT DATASHEET



DESCRIPTION

520 nm single-longitudinal mode (SLM) laser diode module coupled with single-mode (SM) fiber. High long-term power stability is ensured by TEC thermal stabilization, as well as thermal and optical feedback.

Note:

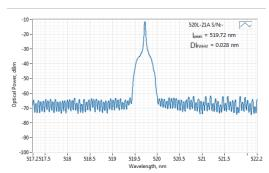
In optical systems with strong back-reflections (e.g. more than 10%), the laser must be protected by using an optical isolator with at least 20 dB isolation. Typical applications include interferometry, confocal microscopy (especially working with reflective samples), etc. Failure to comply with these requirements will render the warranty void for cases of COD (Catastrophic Optical Damage) of laser diode facets.

SPECIFICATIONS

Specifications updated: 14 November 2023

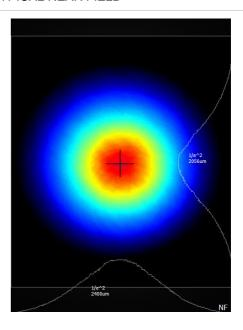
Parameter	Minimum Value	Typical Value	Maximum Value
Central wavelength, nm	519.7	520	520.2
Spectral line width FWHM, pm	-	0.1 1	1
Output power, mW	-	15 ²	-
Power stability, % (RMS, 8 hrs)	0.02	0.05 ³	0.25
Power stability, % (peak-to-peak, 8 hrs)	0.1	0.3 4	1
Intensity noise, % (RMS, 20 Hz to 20 MHz)	0.05	0.5 ⁵	1
Side-mode suppression ratio (SMSR), dB	-	50	-
Longitudinal modes	-	Single	-
Fiber	-	S405-XP	-
Fiber length, m	0.95	1	1.1
Control interface type	-	UART ⁶	-
Operation mode	-	APC (CW) 7	-
Modulation bandwidth, MHz	-	N/A ⁸	-
Input voltage, VDC	4.8	5	5.3
Input current, A	-	1.5	-
Max. power consumption, W	0.4	2	10
Heat-sinking requirement, °C/W	-	1	-
Optimum heatsink temperature, °C	18	25	32
Warm up time, mins (cold start)	0.2	1	2
Temperature stabilization	-	Internal TEC	-
External fan control	-	Yes	-
Overheat protection	-	Yes	-
Storage temperature, °C (non-condensing)	-10	-	50

TYPICAL SPECTRUM



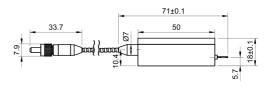
Typical spectrum of 0520 nm diode laser. Measured with 20 pm resolution.

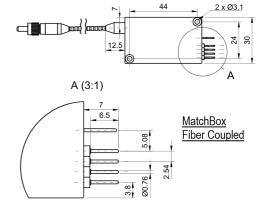
TYPICAL NEAR FIELD



Dimensions (WxDxH), mm	-	50 x 30 x 18 ⁹	-
Net weight, kg	0.1	0.12	0.14
Laser safety class	-	3B	-
RoHS	-	Yes	-
CE compliance	-	- General Product Safety Directive (GPSD) 2001/95/EC - (EMC) Directive 2004/108/EC	-
OEM lasers are not compliant with	-	IEC60825- 1:2014 (compliant using additional accessories)	-
Warranty, months (op. hrs)	-	14 (10000) ¹⁰	-
Country of origin	-	Lithuania	-

DRAWING





 $^{^{1}}$ Measured with a scanning Fabry-Perot interferometer having 7.5 Mhz resolution, with scanning frequency of about 10 Hz. Interferometer testing is not provided for each laser being manufactured, the standard test is OSA measurement with 20-30 pm resolution instead.

Note: Product specifications are subject to change without prior notice to improve reliability, function or design or otherwise.

 $^{^2}$ The output power of SLM lasers shall not be tuned and SLM performance is not guaranteed at power ratings other $than \ factory \ preset. \ However, the \ power \ setting \ capability \ is \ not \ disabled. \ External \ attenuators \ are \ recommended$ instead.

³ The long term power test is carried out at constant laser body temperature (+/-0.1 °C) using an optical power meter

with an input bandwidth of 10 Hz. The actual measurement rate has a period of about 20 seconds to 1 minute.

⁴The long term power test is carried out at constant laser body temperature (+/-0.1 °C) using an optical power meter with an input bandwidth of 10 Hz. The actual measurement rate has a period of about 20 seconds to 1 minute.

 $^{^{5}}$ Noise level is measured with a fast photodiode connected to an oscilloscope. The overall system bandwidth is from 2 kHz to 20 MHz.

 $^{^{6}}$ Break-out-boxes AM-C8 and AM-C3 can be used for conversion of UART communication to either USB or RS232. $^{7}\,\mathrm{APC}$ - Automatic Power Control.

 $^{^8\,\}mbox{SLM}$ lasers shall not be modulated - use external modulators instead.

 $^{^{9}\,\}mbox{Excluding}$ control interface pins and an output window/fiber assembly.

 $^{^{\}rm 10}$ Whichever occurs first. The laser has an integrated operational hours counter.